cron

26. Mounting Brackets

Written By: Paul Cronje




Step 1 — Tools Required



- No.10 Spanner
- 5mm Allen Key


Step 2 — Mount Bracket






- Insert M6x16 Cap Screw (use adjustable slot on bracket)
- Insert M6x30 Cap Screw (use adjustable slot on bracket)
- Insert M6x16 Cap Screw (inserted upside down for support) with M6 standard nuts(2pcs) placed both sides of bracket (use fixed slot on bracket)
- Note: M6x16 Cap Screw used for lower elevated objects and M6x30 Cap Screws for higher elevated objects with support!

Step 3 — Mounting thin plate



Insert wisdom here.

Step 4 — Mounting thick plate



Insert wisdom here.